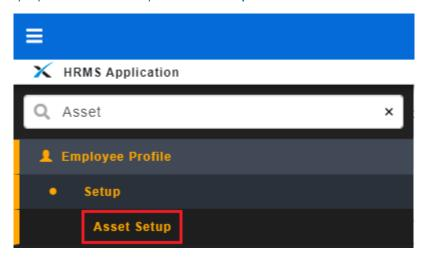
## **Asset Setup**

How to setup the asset



## **HOW TO SETUP THE ASSET**

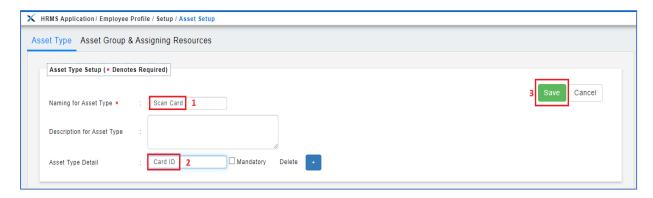
1. Go to Employee Profile -> Setup -> **Asset Setup**.



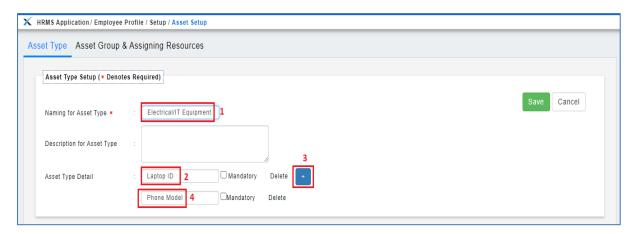
- 2. Under 1<sup>st</sup> tab [Asset Type].
- 3. Click Add button.



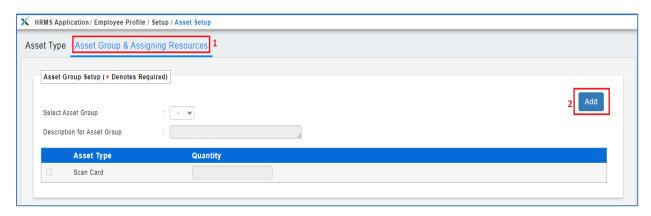
- 4. Insert the naming for Asset type as sample 'Scan Card'.
- 5. Insert the Asset Type Detail 'Card ID' that relate to the Asset Type.
- 6. Click Save button.



7. Another sample as screenshot below for other asset type.



- 8. Once done create the Asset Type, go to 2<sup>nd</sup> tab [**Asset Group & Assigning Resources**].
- 9. Click Add button.



- 10. Insert the naming for asset group as sample 'Company Asset'.
- 11. Tick the Asset Type on below.
- 12. Click Save button.

